Naples Central School District

2015-2016 School Budget Update

January 21, 2015

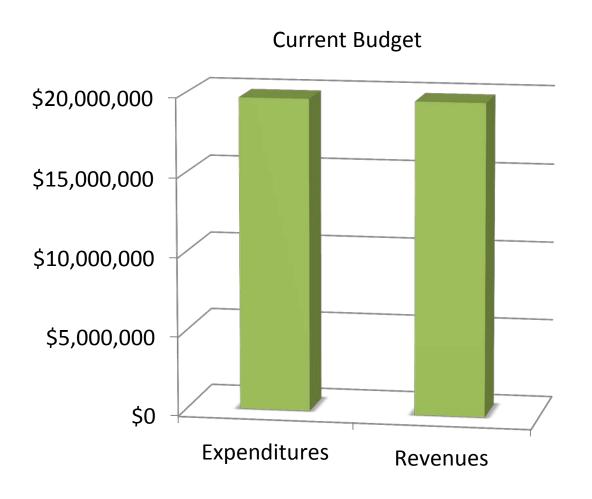


2015-2016 Budget Update

- Budget Process
- State of the State Address
- Pension Rate Updates TRS
- Debt Service Review
- Tax Cap Update



Current NCSD 2014-15 Budget



Budgeted **Expenditures** Budgeted Revenues In Naples, this equates to \$19,744,900

Budget Process

- October 16th January 16th, 2015:
 - -Teachers and Staff
 - Completed building and department level budget requests
 - Submitted requests to principals and department heads

Budget Process Cont.

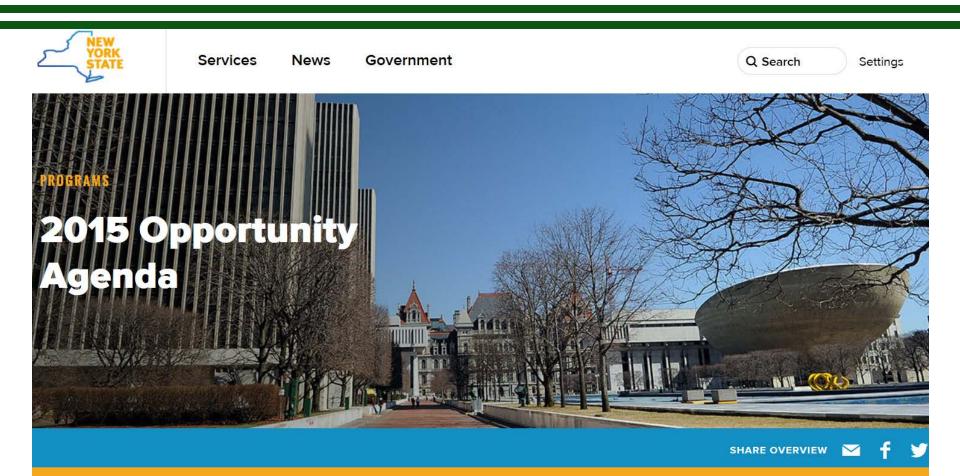
- January 16th February 17th, 2015:
 - -District Administration, Department Chairpersons, and Staff
 - Reviewed components of budget
 - Made recommendations to Budget Committee and Board of Education

Budget Process Cont.

- February 2015 April 2015
 - Budget Committee & Board of Education
 - Will listen to input and feedback from community, staff, parents, and students during public meetings
 - Will maintain focus on "keeping kids first" when making tough decisions
 - Will focus on long range sustainability, taking a conservative approach

- Reserve Usage
- Debt Service Usage
- Will establish proposed budget

State of the State





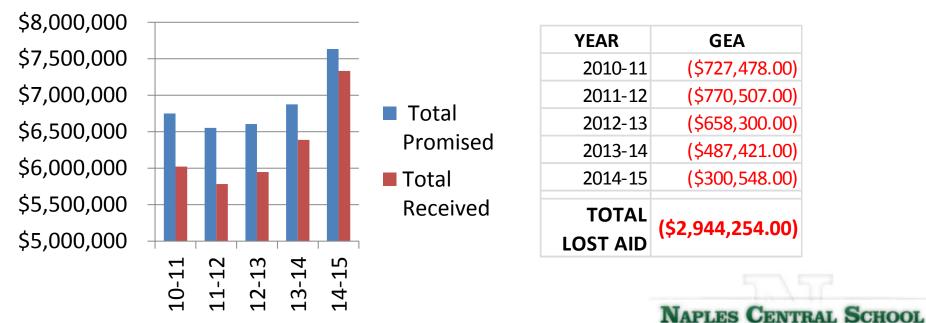
Current & Future Challenges

- New York State Employee and Teacher retirement costs
- Health insurance premium increases
- Uncertainty surrounding further state aid cuts/lack of state aid increases/GEA
- Property Tax Levy Limit
- New and existing state mandates



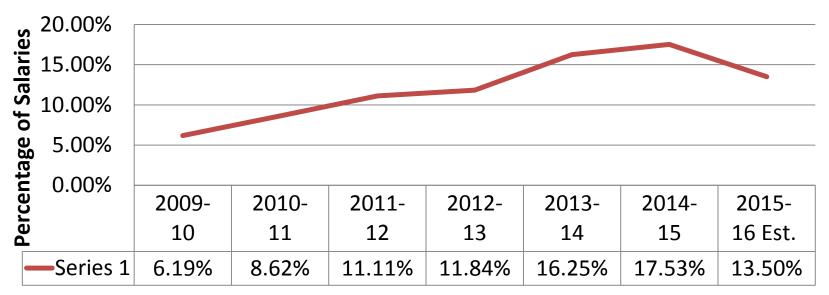
Gap Elimination Adjustment

- Starting in 2010, NYS Governor Patterson tried to close a dramatic state budget gap that had been building for many years with a "one time" assessment on school aid called the Gap Elimination Adjustment (GEA).
- On our aid projections that are produced by the state, this is a negative number noting money that is deducted from what is legally due to the district.



Teacher Retirement System

TRS Employer Contribution Rate (ECR) History



- NYS TRS pension system is starting to show a turn around as a result of rebounding economy and new tier additions.
- This will mean a reduction in the cost to the district creating an anticipated savings vs. prior year expense.

Debt Service

DEBT SERVICE				
Serial Bonds - Principal	1,824,135.00	1,545,000.00	(279,135.00)	-15.30%
Serial Bonds - Interest	934,553.00	664,138.00	(270,415.00)	-28.94%
Statutory Bonds-Buses-Principal	199,949.00	211,380.00	11,431.00	5.72%
Statutory Bonds-Buses-Interest	16,594.00	16,033.00	(561.00)	-3.38%
TOTAL DEBT SERVICE	2,975,231.00	2,436,551.00	(538,680.00)	-18.11%

- In 2014-15 (current budget year), final payments for the \$5,005,000 Refunding Serial Bond (2003) will be made.
- Debt Service expense anticipated to be reduced by \$538,680

Transfer From Debt Service

Anticipate Consistent Debt Service Fund Use at \$250,000

Details: Debt service funds can only be used to offset costs associated with long term borrowing. For Naples CSD, these funds will be used to offset costs for paying down debt on current and prior capital construction projects. Funds are derived from interest earned on borrowings during previous capital projects.

Property Tax Levy Limit Overview

- The tax levy limit is not a "2% cap"
- The formula allows for certain expenses to be exempt from the cap, therefore allowing the total tax levy increase to be greater, or lower than 2% depending on variables that exist
- These "exclusions" include capital debt increases, pension cost contributions, and increases in PILOT payments
- The law applies to the school district tax levy, not the individual tax bill of resident taxpayers
- The "tax levy limit" will vary district by district
- A tax levy increase <u>above</u> the limit set in law must be approved by 60% of the voters (supermajority).
- A tax levy <u>at</u> the limit, or <u>below</u> must be approved by over 50% of the voters (e.g. a simple majority= 51%)

NAPLES CENTRAL SCHOOL

• Voters are still approving the expenditure budget, not the tax levy

Source: Questar III Boces, State Aid Planning

Property Tax Levy Limit



Tax Levy Limit Before Adjustments and Exclusions			
Tax Levy FYE 2015	\$10,577,807		
Tax Cap Reserve Plus Interest from FYE 2014 Used to Reduce 2015	\$0		
Total Tax Cap Reserve Amount (including interest earned) from FYE 2015	\$0		
Tax Base Growth Factor	1.0060		
PILOTs Receivable FYE 06/30/2015	\$86,647		
Tort Exclusion Amount Claimed in FYE 06/30/2015	\$0		
Capital Levy for FYE 06/30/2015	\$944,944		
Allowable Levy Growth Factor	1.0162		
PILOTs Receivable FYE 06/30/2016	\$87,171		
Available Carryover from FYE 06/30/2015	\$0		
Total Levy Limit Before Adjustments/Exclusions	\$9,854,290		
Exclusions			
Tax Levy Necessary for Expenditures Resulting from Tort Orders/Judgements Over 5%	\$0		
Capital Levy for FYE 06/30/2016	\$808,741		
Tax levy necessary for pension contribution expenditures caused by growth in the system average actuarial contribution rate (ERS, PFRS) or normal contribution rate (TRS) in excess of 2 percentage points			
Teachers Retirement System	\$0		
Employees Retirement System	\$0		
Total Exclusions	\$808,741		
Tax Levy Limit, Adjusted for Transfers, Plus Exclusions	\$10,663,031		
Total Tax Cap Reserve Amount Used to Reduce 2016 Levy	\$0		
2016 Proposed Levy, Net of Reserve			

• Is not a 2% tax cap

- The District's limit for 15/16 is <u>estimated to be</u> a .81% increase over the prior year
- Total increase allowed by the tax levy limit = \$85,224
- A 1% increase in the tax levy raises approximately \$105,778

NAPLES CENTRAL SCHOOL

• ESTIMATED: \$10,663,031

\$10,663,031

Source: Office of the State Comptroller

Difference between Tax Levy Limit Plus Exclusions and Proposed Levy

Do you plan to override the cap in 2016?

Questions/Comments?

